

Welcome to Wasdale Campsite

We hope you enjoy your stay. Here is some information to help you get the most out of your visit.

General site information

Make sure tents are at least six metres apart (approximately seven paces)

Please be guiet, especially from 11pm-7am, and be considerate of other campers

Help us keep the site clean by using the bins and recycling points provided

Sorry **no fires** are allowed including those in barbecues

Well behaved dogs on leads are welcome so long as they are cleared up after

Campsite entrance

and exit

If you have any problems during your stay, please tell a member of staff and we will do our best to help.

Shop and reception

Opening times vary depending on the season. For current opening times, please see the shop/reception white board.

The shop sells a range of food, fresh pastries, hot drinks, confectionery, camping equipment, maps, etc.

You can also charge phones and find out lots of things to do in the area.

If you want anything, just come and ask and we will do our best to help.

Emergencies

۲

For emergencies please call 999 stating:

- Your name
- Your location: Wasdale Campsite, Cumbria. CA20 1EX
- Grid reference: NY 182 074



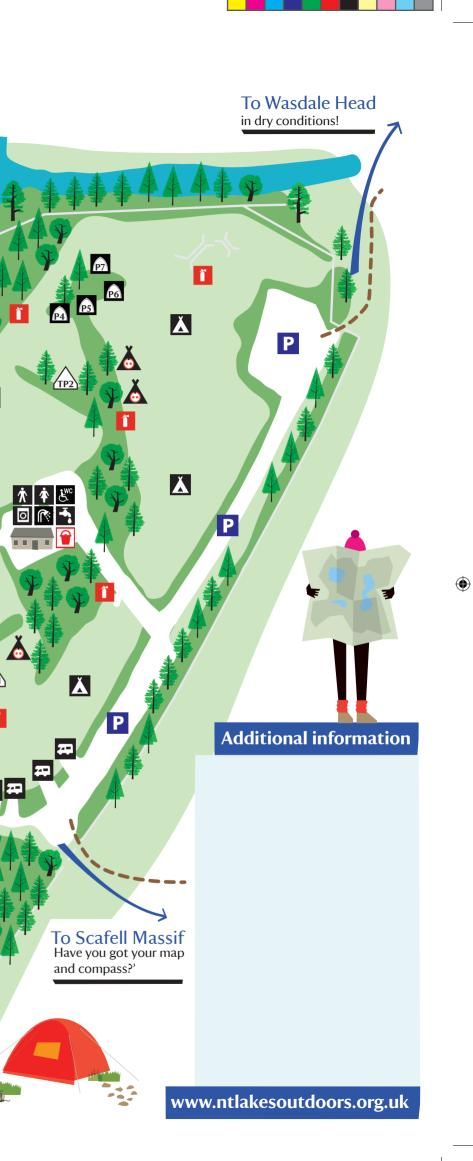
Membership offer

Join the National Trust on site and visit hundreds of amazing and fascinating places for free. Ask at reception for details.

Ρ Pop-up café and membership pod Key Pathways Reception and shop **☆** Toilets **C** Telephone Rec Disabled toilet Pods And the second s -Water point Camper van parking P1 Lingmell P5 Illgill 0 Laundry Recycling point P2 Gable P6 Scafell Showers **P** Pay & Display Parking P3 Yewbarrow P7 Kirkfell ĩ Fire points \land Tent hook-up point Elsan point P4 Pillar

You are here





Å


Å

Å

Welcome to Wasdale

A valley constantly re-creating itself with the ever-changing weather and every passing season.

Thank you for choosing to stay at our campsite. Your campsite fees help us to look after this very special landscape for future generations to enjoy.



Things to do

Surrounded by England's highest peaks, Wasdale has an amazing range of mountain walking. However the valley paths deliver just as much drama. Whether you crave high adventure, peaceful views or gentle walks, here's what we suggest to make the most of your stay.

Woodland Strolls

Towards the southern end of the lake and Nether Wasdale, there are natural woodlands with winding paths. Take a picnic and enjoy the stunning views on a low level walk.

Tour of Wasdale Head

This route incorporates valleys, intimate river banks, treads ancient packhorse tracks and grabs views of secret waterfalls. The walk can be cut short or extended at a number of points making it family friendly.

For the experienced **Climbing and Scrambling**

The crags of Wasdale have been, and continue to be, an inspiration for rock and ice climbers. The range of routes is superb from 3 star mountain classics to ground breaking routes. For those wishing to scramble then the routes on Lord's Rake and Yewbarrow offer plenty of excitement. Drop into the Wasdale Head Inn and Barn Door shop to create the classic climbing experience.

your camping needs.

15% discount* in store for National Trust members

Scafell Pike

Planning to conquer England's highest mountain? Are you properly equipped and experienced using a map and compass?

Please stay safe

food and drink.

Allow 4-6 hours to climb Scafell Pike and return, depending on your fitness and make sure that you give yourself enough daylight.

Be aware of the weather forecast and be prepared to alter your plans if conditions deteriorate. A lovely warm day in the valley can turn to severe winter white out conditions on the mountain tops.

Maps and compasses are available at the campsite shop as well as the latest mountain weather forecast.

Pitched path repair

The Ranger team in the West Lakes helps to look after 40,000 acres of mountain, fell, woodlands and farms. If you see them in their red jackets, feel free to stop and chat or ask any questions that you may have about Wasdale.



Did you know that on the main route up Scafell Pike, it costs £150 to repair one metre of stone pitching?

Basic maintenance of this path costs £12,000 per year.

Your campsite fees help us to look after these special places. If you would like to continue supporting our conservation work, you can become a National Trust member.

Please ask at reception - our team will be happy to help.

Three Peaks Challenge

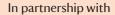
This involves climbing the highest mountains in Scotland (Ben Nevis) Wales (Snowdon) and England (Scafell Pike) often in under 24hrs.

These events can have a negative impact on the mountain environment as well as the local area through erosion, noise, litter and overnight disturbance.

If you are determined to undertake the challenge, then please visit www.threepeakspartnership.co.uk for route guidance, kit list and up to date local information on how to minimise your impact on all three mountains.

The National Trust is a charity, registered no 205846 - Photography © National Trust Images/ Joe Cornish

۲



Pop to Cotswold Outdoor in Ambleside, Grasmere or Keswick, where experts are on hand to help with all of



COTSWOLDOUTDOOR.COM/KNOWLEDGE

*Selected lines only. Not to be used in conjunction with any other offer or discount. Only valid on production of your National Trust membership card in store or use of valid discount code online. Offer expires 31.12.17

Your kit should include appropriate clothing, equipment and enough



www.ntlakescampsites.org.uk